



OUR VISION

Creating a vibrant and healthy community where everyone thrives, igniting their fullest potential.

OUR MISSION

The YMCA of Hamilton|Burlington|Brantford is a charitable organization that creates spaces to belong and promotes healthy living for people at all stages of life.

OUR VALUES

Caring. Honesty. Inclusion. Respect. Responsibility.

OUR CAUSE

The Y Saves Lives

OUR PRIORITIES

- YOUNG: Our legacy and our future
- EMPLOYEES: Our source of sustainable energy
- **SENIORS:** Our commitment to lifelong health

OUR GOALS

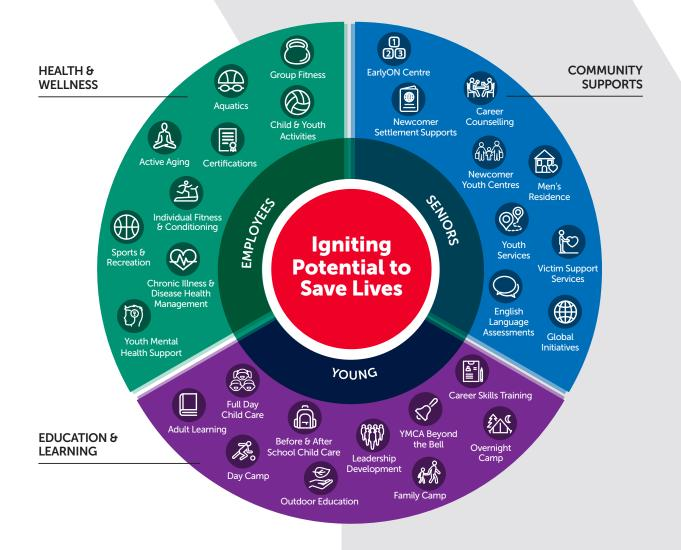
- Child and Youth Development, Focused on Those Underserved
- Positive Leadership and Culture
- Active Aging

OUR STRATEGIES

- 1. Child & Youth Strategy
- 2. Digital Transformation Strategy
- 3. Finance Strategy
- 4. Government Relations Strategy
- 5. Inclusion, Diversity, Equity, and Accessibility (IDEA) Strategy

- 6. Marketing/Communications Strategy
- 7. People, Leadership and Culture (PLC) Strategy
- 8. Philanthropy Strategy
- 9. Seniors Strategy

OUR YMCA ECOSYSTEM OF OFFERINGS



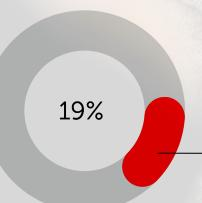


OUR COMMUNITY



83,293 Community Members

> 28,995 Enabled Access



16,058
Community Members
Historically and
Currently Underserved*

* Participants living in neighbourhoods as defined by postal codes with a median household income of less than \$67,500/year are considered historically and currently underserved. The goal is to reduce and eventually eliminate the inequalities faced by these groups.



PRIORITY #1: YOUNG OUR LEGACY AND FUTURE

Goal: Child and Youth development, focused on those underserved



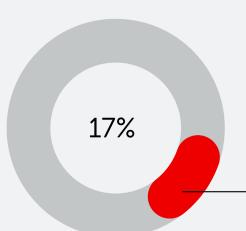
Targets: Increase the number of **YOUNG** people (0-29) within the entire association by 3.95% (from 53,493 to 55,606). This includes an increase of 13.36% among those historically and currently underserved in our services and programs, accounting for 1,187 individuals of the total increase to 55,606.

Baseline Data:

(Dec 2023)

53,493
Total Young
People Served

18,674 Enabled Access



03)

8,884 Young People

Historically and Currently Underserved





PRIORITY #2: EMPLOYEES OUR SOURCE OF SUSTAINABLE ENERGY

Goal: Positive Leadership and Culture

Targets: Increase the YMCA WorkWell score for all **EMPLOYEES** and **PEOPLE LEADERS** from Adequate to Healthy over the next five years.

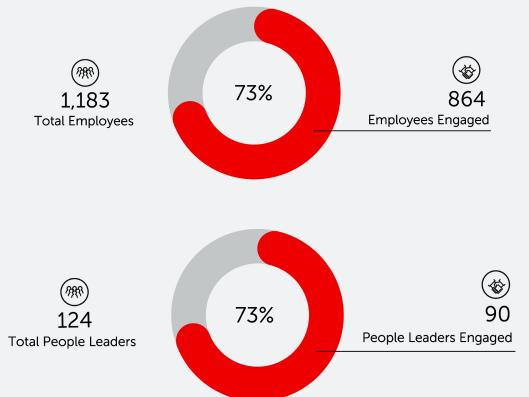
Baseline Data:

(Dec 2023)

Results are based on the employees who completed the YMCA WorkWell report.



Strong (85-100) Healthy (77-84) Adequate (69-76) At Risk (60-68) Unhealthy (1-59)





PRIORITY #3: SENIORS OUR COMMITMENT TO LIFELONG HEALTH

Goal: Active Aging

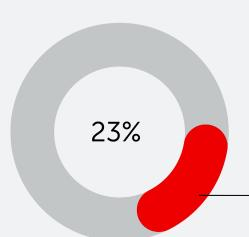
Targets: Increase the number of **SENIORS** (65+) within the entire association by 4% (from 4,517 to 4,698). This includes an increase of 15.68% among those historically and currently underserved in our services and programs, accounting for 165 individuals of the total increase to 4,698.

Baseline Data:

(Dec 2023)



1,145
Enabled Access



1,052
Seniors
Historically and
Currently Underserved

